
B-57 CANBERRA



SIX OPTIONS FOR USAF & ANG B-57 CANBERRAS DESIGNED FOR THE AIRFIX KIT

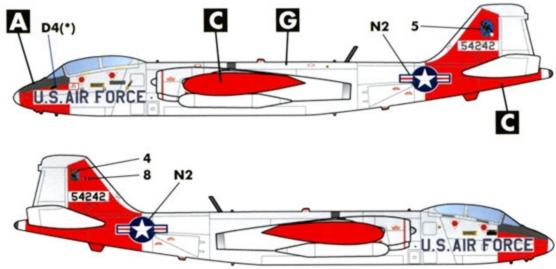
1/48 SCALE

DECALS PRINTED BY

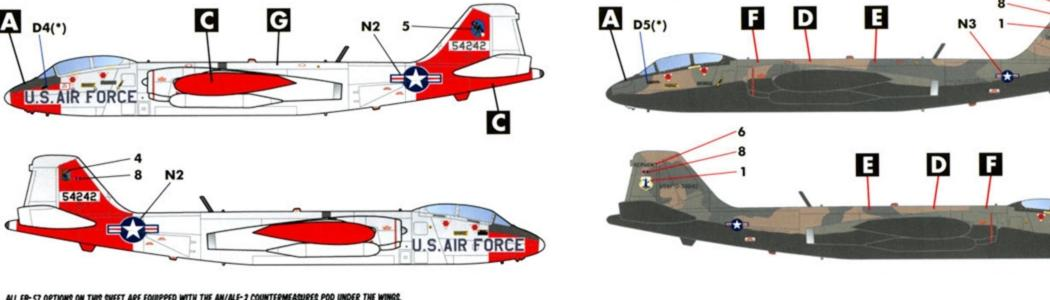


COPYRIGHT 2020 CARACAL MODELS - ALL RIGHTS RESERVED

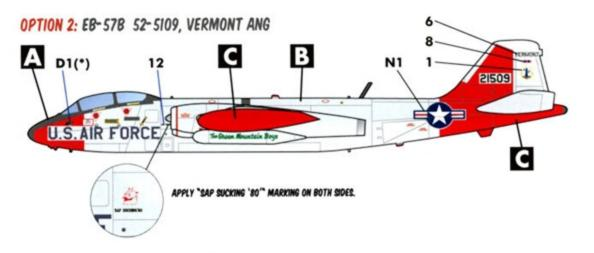
OPTION 1: EB-57 55-4242

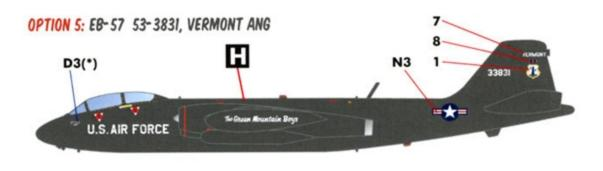


ALL EB-57 OPTIONS ON THIS SHEET ARE EQUIPPED WITH THE AN/ALE-2 COUNTERMEASURES POD UNDER THE WINGS. THIS POD IS NOT PROVIDED IN THE AIRFIX KIT. LONE STAR MODELS OFFERS A RESIN VERSION.

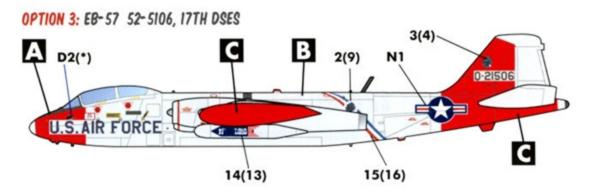


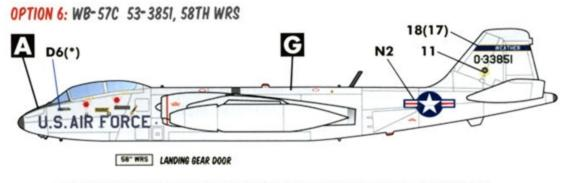
OPTION 4: EB-57C 53-3840, VERMONT ANG



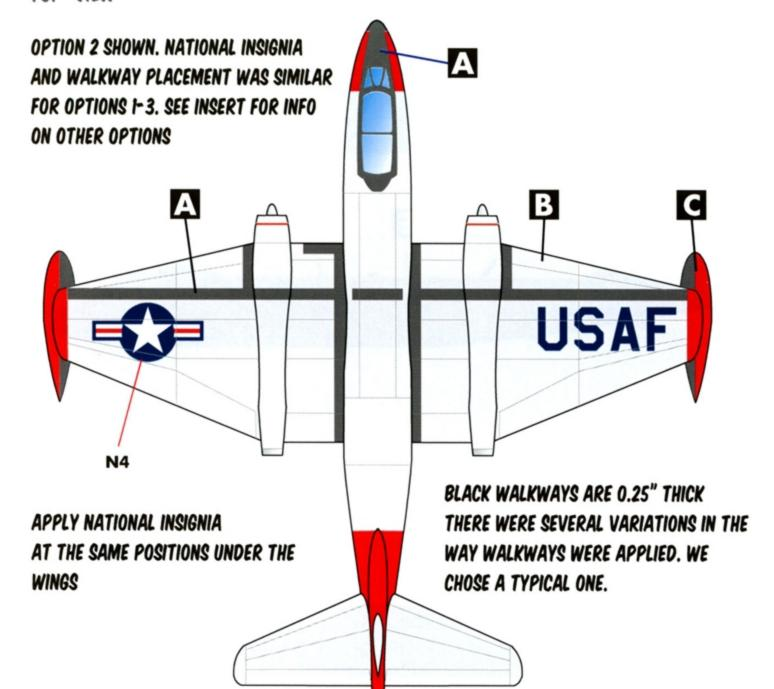


512





WHILE THE WB-57C'S OF THIS UNIT WERE EQUIPPED WITH A SAMPLING POD AS SHOWN, THEY WERE ALSO SEEN WITH STANDARD TIP TANKS.



CARACAL MODELS WOULD LIKE TO THANK

NORMAN DUBAY

AND

DANIEL SOULAINE

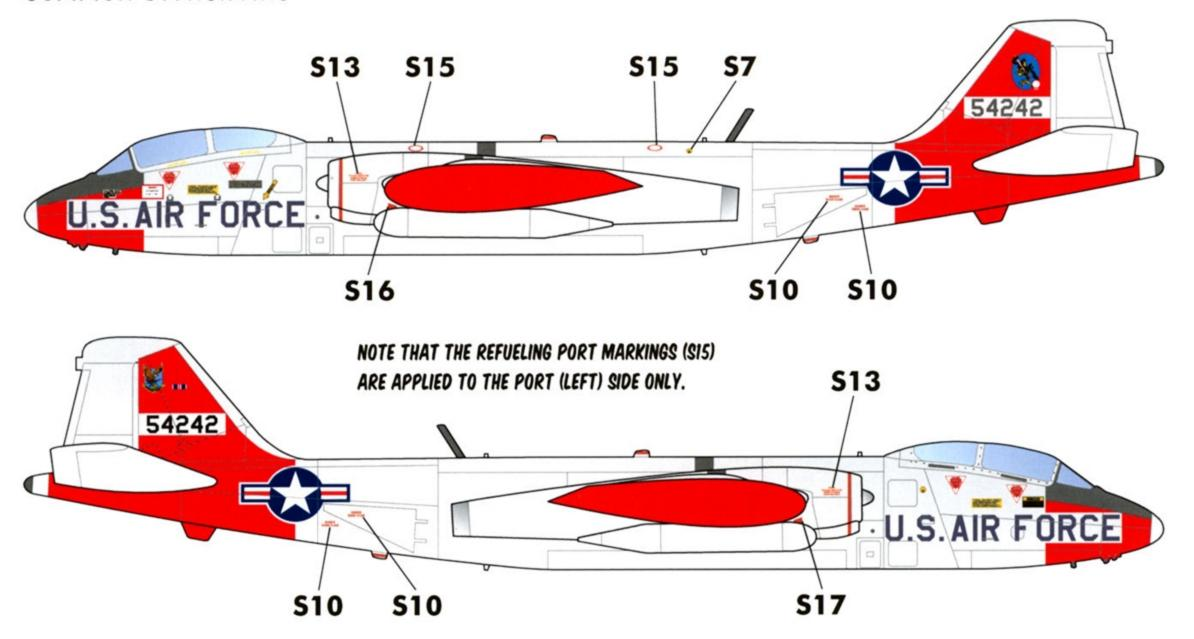
FOR THEIR HELP IN DESIGNING THIS SHEET

- A FLAT BLACK (FS37038)
- AIRCRAFT GRAY (FS16473)
- **INT. ORANGE (FS12197)**
- DARK TAN (FS30219)
- DARK GREEN (FS34079)

- MEDIUM GREEN (FS34102)
- C NATURAL METAL
- GLOSS BLACK (FS17038)

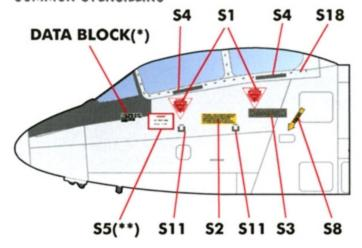
Caracal Models
PO Box 92141
Austin, TX 78709
info@caracalmodels.com
http://www.caracalmodels.com

COMMON STENCILLING



MOST AIRCRAFT WERE MARKED SIMILARLY. SEE NEXT PAGE FOR DETAILS OF THE COCKPIT AREA.

COMMON STENCILLING



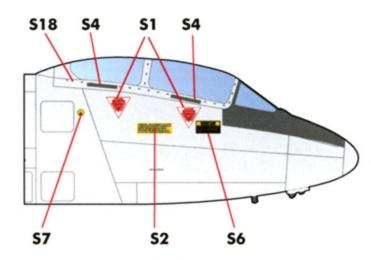
MARKINGS ON THE CANOPY FRAME (\$18 AND \$4) ARE SHOWN IN BLACK FOR CLARITY. CUT AND APPLY \$18 ON THE CANOPY FRAME AS SHOWN.

(*): THE DATA BLOCK WAS USUALLY A STICKER PRINTED ON METALLIC FOIL. APPLY THE CORRECT ONE (DI TO D4) FOR THE OPTION OF YOUR CHOICE. ON SOME AIRCRAFT THIS DATA WAS PAINTED (D5 AND D6).

(**): THE ARMAMENT PANEL TYPICALLY MENTIONED THE WING TIP DROP TANK SEPARATION DETONATORS, AS THE EB-57S WERE UNARMED. YOU HAVE THE OPTION OF USING A BLANK PANEL (S9).

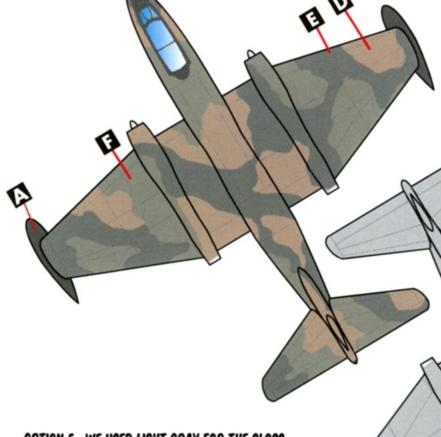
STENCILLING WAS SIMILAR FOR MOST POST-VIETNAM WAR PERIOD 8-57 CANBERRAS, INCLUDING CAMOUFLAGED AIRCRAFT.

THE CREW ACCESS LADDER GUIDES (SII ON MOST AIRCRAFT)
WERE WHITE ON THE OVERALL-BLACK VERMONT ANG JET.
USE SI4 IF YOU CHOOSE THIS OPTION.



OPTION 4: USE STANDARD SEA CAMOUFLAGE SCHEME AS SHOWN. LOWER SURFACES ARE BLACK.

OPTION 6: USE LARGE INSIGNIA & USAF SCRIPT AS IN OPTION I, BUT APPLY EARLY STYLE WALKWAY STRIPES FROM THE KIT DECAL SHEET.



OPTION 5: WE USED LIGHT GRAY FOR THE GLOSS
BLACK AREAS TO SHOW THE WALKWAYS, WHICH
ARE PAINTED IN FLAT WHITE. APPLY THE NATIONAL
INSIGNIA IN THE SAME POSITIONS UNDER THE WINGS.