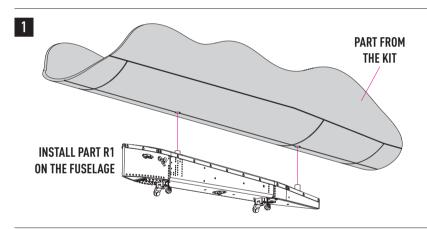


CENTERLINE MER PYLON (1 PCS)

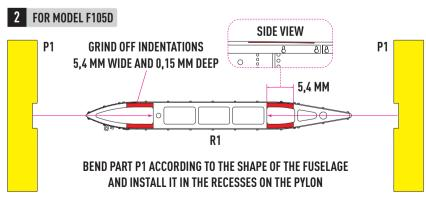
FOR F-105 "THUNDERCHIEF"

INSTRUCTION RS48-0426

USE A SAW TO REMOVE SUPPORTS FROM 30 PRINTED PARTS

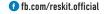


R1



general Issues: info@reskit.com.ua / claim resolution: claims@reskit.com.ua

RESKIT-MODELS.COM



o instagram.com/reskit_official

pinterest.com/reskit_official

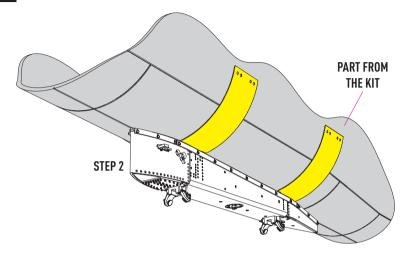


CENTERLINE MER PYLON (1 PCS)

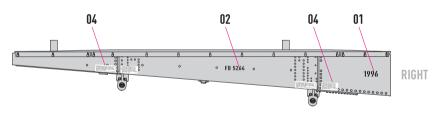
FOR F-105 "THUNDERCHIEF"

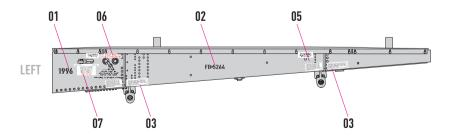
INSTRUCTION RS48-0426

3 INSTALL PYLON WITH OVERLAYS ON THE FUSELAGE



DECAL INSTRUCTION





PAINT PYLON IN THE COLOR OF THE AIRCRAFT

general Issues: info@reskit.com.ua / claim resolution: claims@reskit.com.ua

RESKIT-MODELS.COM



o instagram.com/reskit_official

pinterest.com/reskit_official