FOREWORD:

Hi,

my name is Jakub Cikhart and I am a webmaster of Desert Storm pages at www.dstorm.eu
I am also a modeller, so I bought this kit and found out that it has some errors in it.
I am trying to write a list of what could be updated/corrected.

You can check my pages at www.dstorm.eu and found more information and pictures there.

When you check following pages in instructions, I made some updates/pointings to the pictures, so study them closely.

Here are some corrections/updates/additions:

- if not specified otherwise, all interior structures are in Zinc Chromate Primer, FS 33481 so Step 3 Part F22, Step 5 Part A32 + A34 paint it with Zinc Chromate Primer FS 33481
- wheel wells are not Grey FS 36622, but Gloss White FS 17875
- gear legs are not Grey FS 36622, but Gloss White FS 17875
- gear bay doors has inside color of Gloss White FS 17875
- gear bay doors has no edges in Gloss Red
- there were two types of fins for underwing tanks one with 90 degree edges to the ground and one with slanted check your pics
- if you decide to build Bronco in Camouflage B BuNo. 155468, do not install M60C guns in sponsons, they were not used in Gulf war
- the kit is missing static discharger wicks 2×10^{-2} x right vertical tail, 1×10^{-2} x right vertical tail,

I strongly recommend using various additional detail sets to enhance the kit. Here is what you can buy for your kit:

Eduard - JX177 canopy mask, 32368 exterior, 32830 interior, 32831 seatbelts, 33146 ZOOM interior, BIG3350 BIG PE set

Scale Aircraft Conversions - SAC32093 white metal landing gear legs

Maketar - MM32121V canopy and markings masks

Aerocraft Models - metal gear legs

Master - MR32109 pitot tube

True Details - TDP32208 wheel set

Wolfpack - 32080 ejection seats

AMS Resin - 32111 wheels, 32113 ejection seats

Some additional colors which are not pointed out in the instructions:

- Part GP10, Part GP11, Part GP12, Part GP13, Part GP14, Part GP15, Part GP16, Part GP17 formation lights orange
- Part GP24 left wingtip position light clear red
- Part GP25 right wingtip position light clear green
- Part GP26 lower anti-collision light clear red
- Part GP27 upper anti-collision light clear red
- left vertical tail tip position light white light

Here are some corrections for camouflage options:

Option A – BuNo. 155498/MU-51 from VMO-4 – probably from year 1992 – camouflage scheme is correct

Option B – BuNo. 155468/UU-21 from VMO-2 – from 1991 Operation Desert Storm – camouflage scheme is correct, but the letters/numbers should be the opposite color of base color. Also, the kit is missing some antennas and some other colors of various parts are not correct. Check my pages at www.dstorm.eu for more info and corrections.

Option C – BuNo.15547/UM-107 – camouflage scheme is based on OV-10A and it is from National Naval Aviation Museum, Pensacola, Florida

Option D – BuNo. 155479/UU-753 – probably from 1991. The camouflage colors in the instructions are wrong. The plane was in original "Lizzard" camouflage constisting of FS 34095 Field Green, FS 35237 Dark Blue Grey and FS 37038 Matt Black on all surfaces. They replaced FS 34095 Field Green and FS 37038 Matt Black with FS 36375 Light Compass Ghost Grey. So the correct camouflage colors are FS 36375 Light Compass Ghost Grey – C308 and FS 35237 Dark Blue Grey – C337. Follow the corrected color scheme at the end of instructions here. Some other colors of various antennas etc. are also not correct, check www.dstorm.eu for more info and corrections.

Here are some links to various sites with builds to help you build better Bronco from the kit:

https://www.themodellingnews.com/2015/03/big-buckin-bronco-built-up-kittyhawks.html
https://www.themodellingnews.com/2015/03/taming-bronco-kittyhawks-32nd-ov-10.html
https://forum.largescaleplanes.com/index.php?/topic/53397-kitty-hawk-ov-10d-bronco-vmo-4/https://www.largescaleplanes.com/articles/article.php?aid=2203
https://www.largescaleplanes.com/articles/article.php?aid=2226

And I really recommend buying this PDF instructions from Glen Hoover where you can find step-by-step of how to build your Bronco better:

https://glennhoovermodels.com/books/ov-10d-bronco/index.html

Anyway, if you want to know more or add some info or share pictures/thoughts, do not hesitate to contact me at

administrator@dstorm.eu

or visit my pages at

www.dstorm.eu

where you can find more info and details about Gulf war planes, Broncos included.

Thank you very much and happy modelling.

Jakub Cikhart

Instruction 拼裝説明書



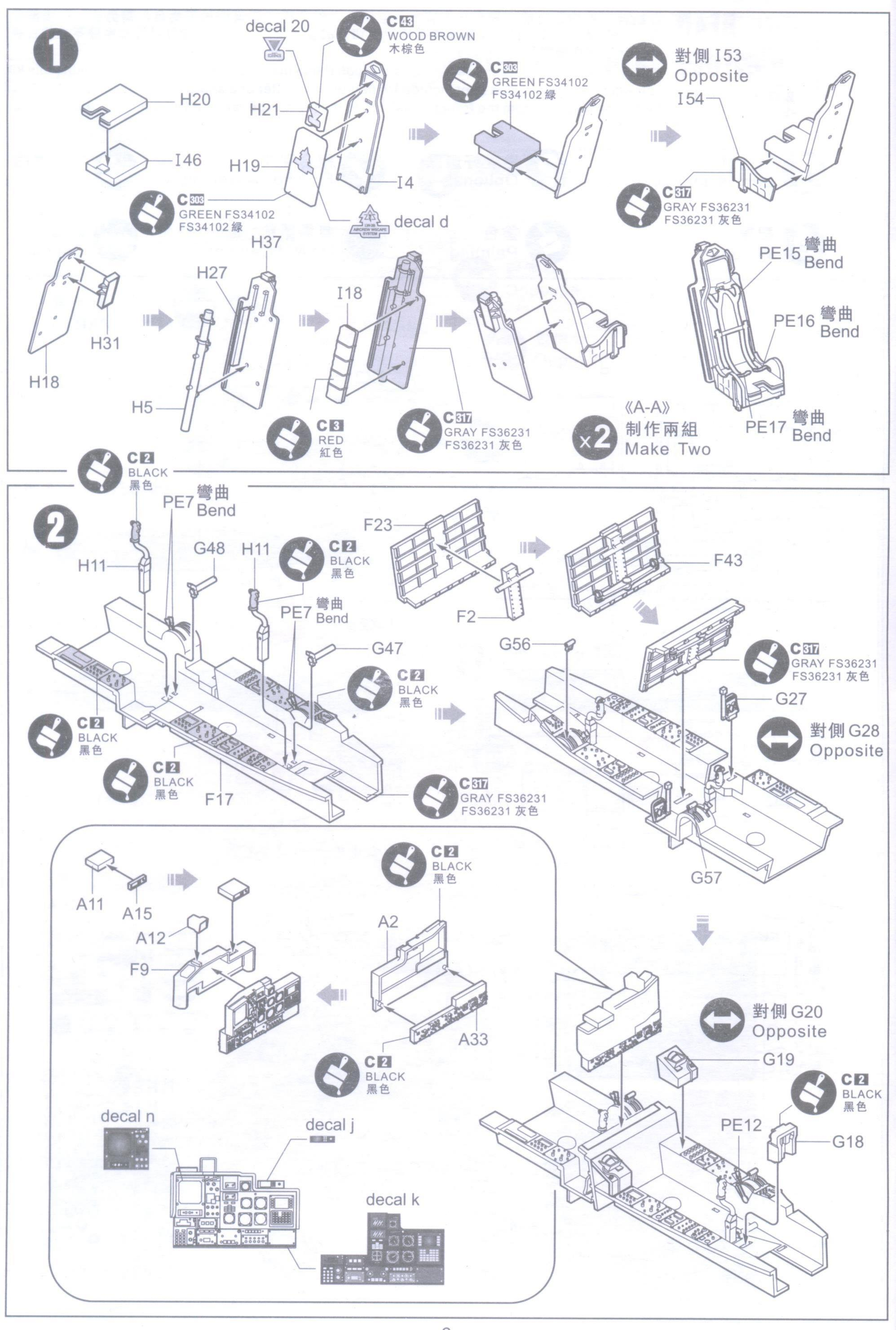


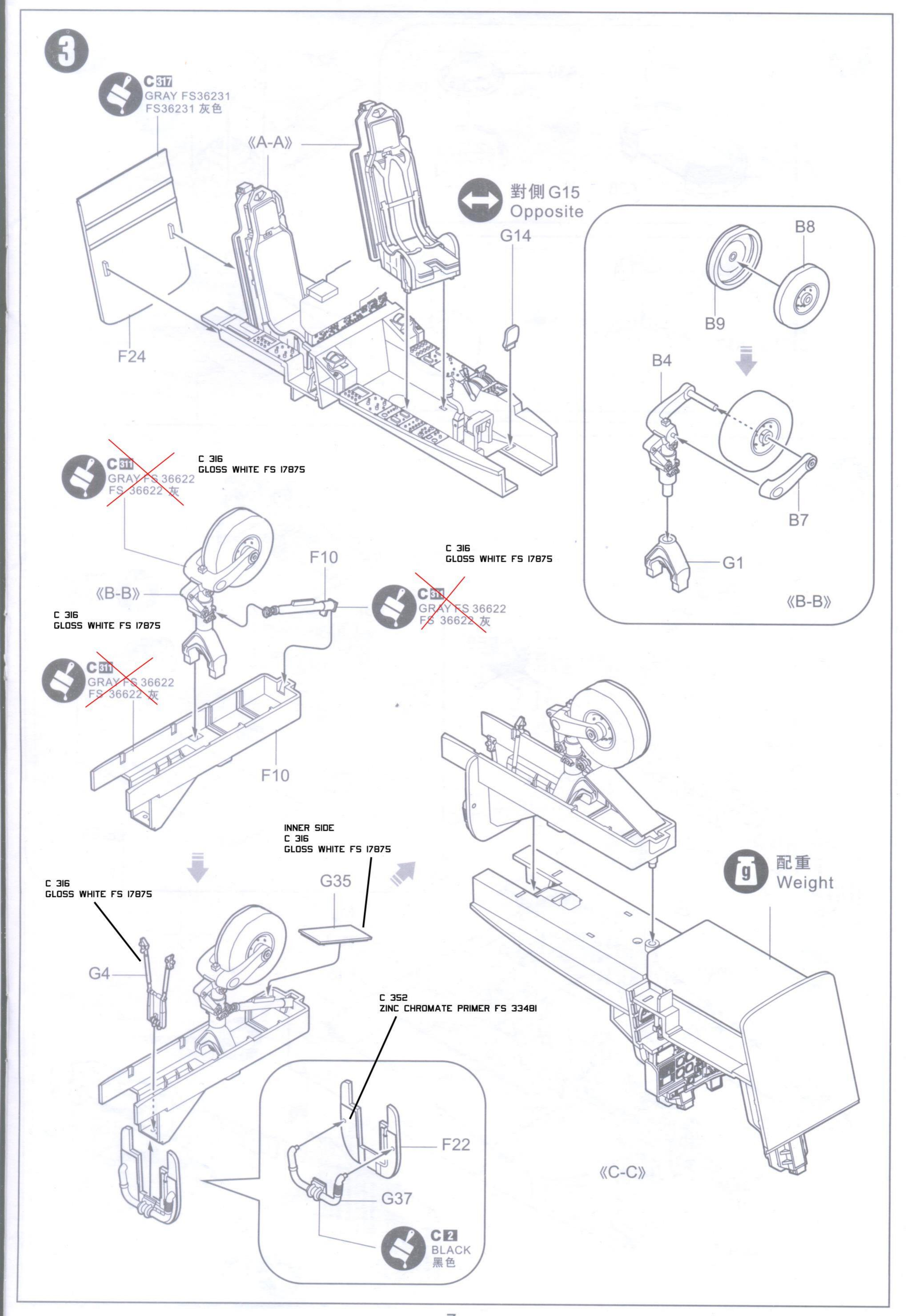
Please visit our web site at www.kittyhawkmodel.com

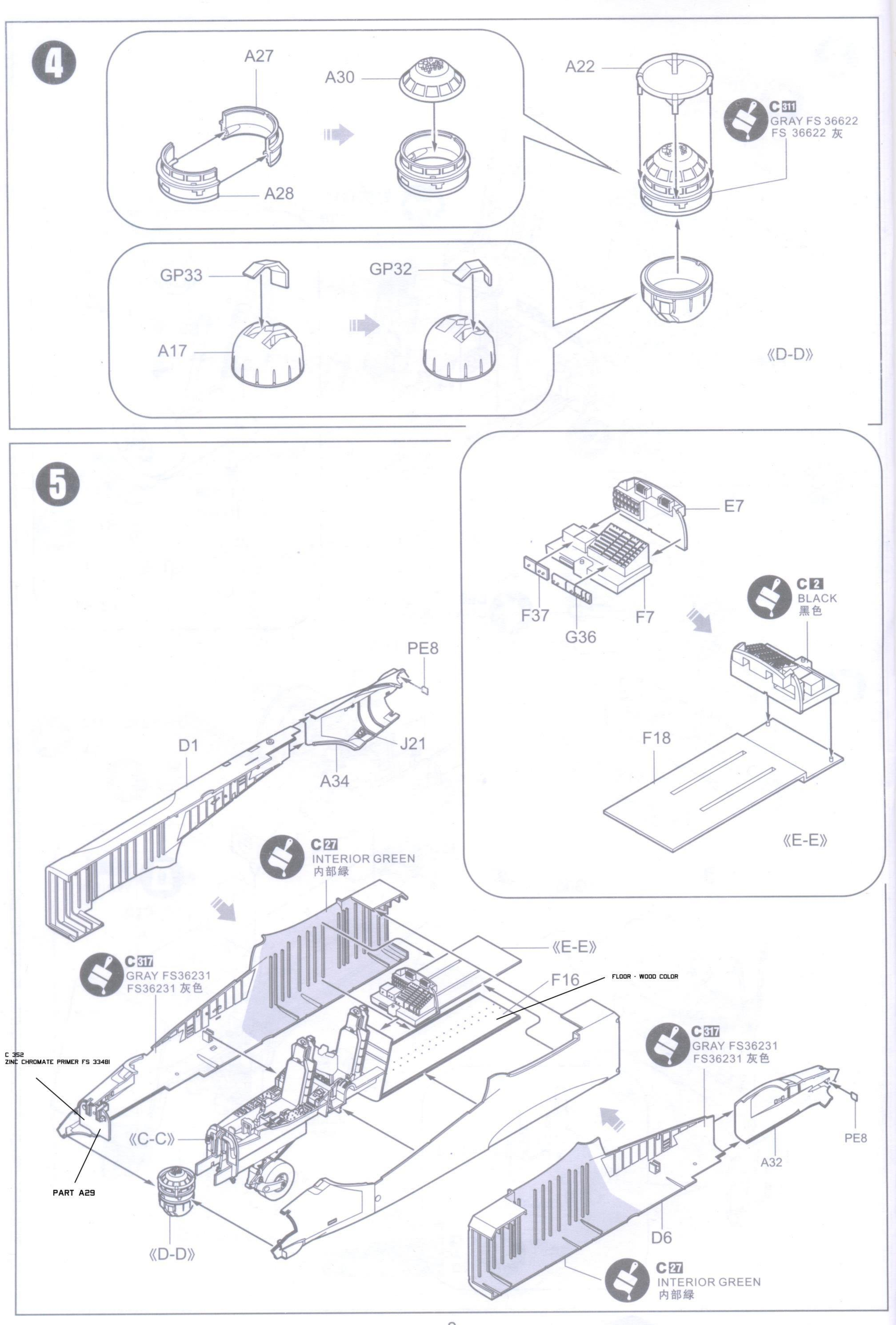


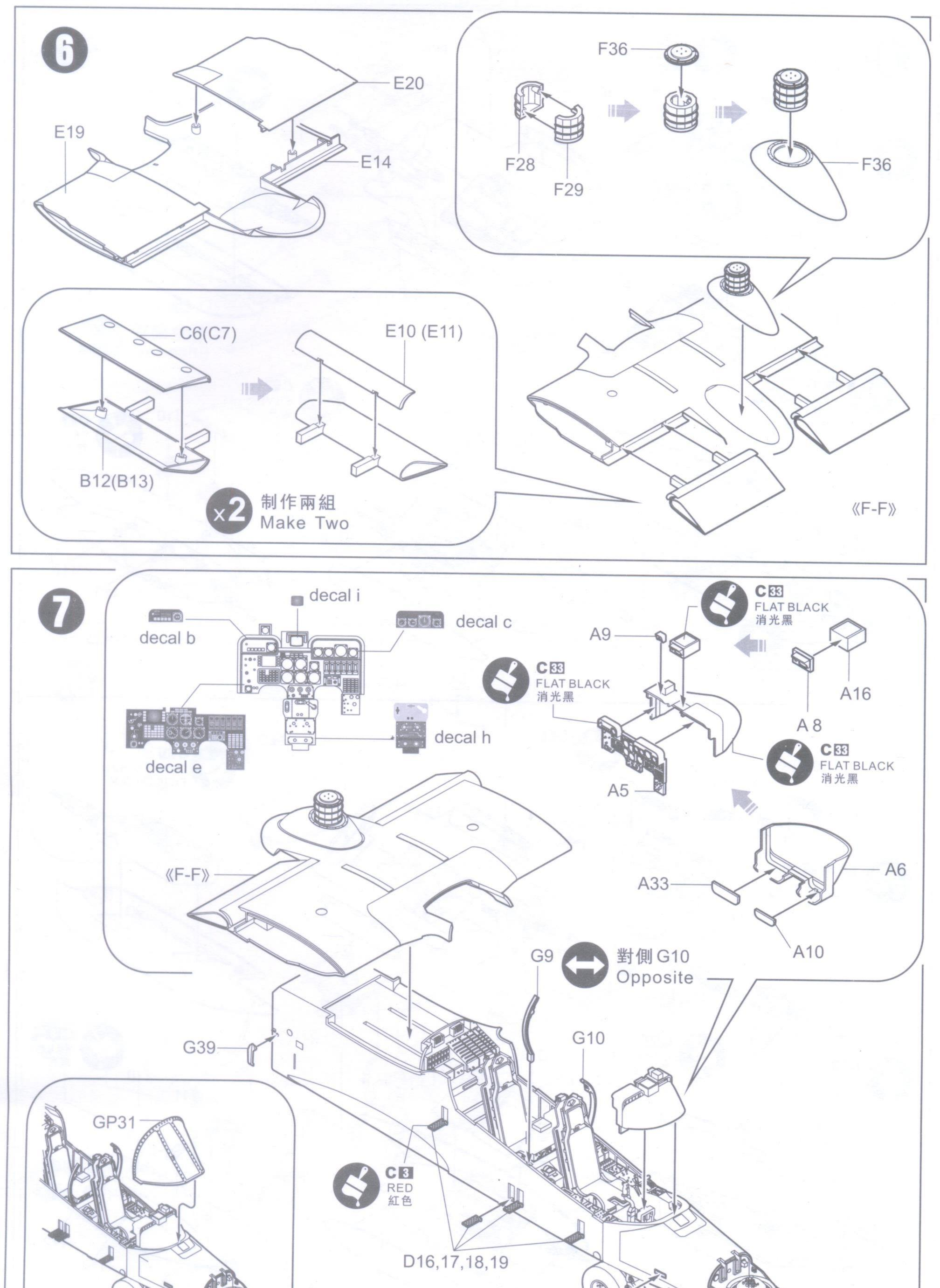
OV-10D "野馬"觀察機

KH32003









對側 GP11 GP10 Opposite

PE10

